DESSERTS		CHF
CHERRY LADY FILLED WITH QUARK MOUSSE, CHOCOLATE SPONGE, CHERRY GEL, CHERRY RAGOUT, AND PLUM GLAZE	14.50	
CHOUX SAINT VIN SANTO FILLED PROFITEROLES WITH VIN SANTO CREAM, VANILLA GANACHE, CANTUCCINI, CARAMEL SAUCE, AND RASPBERRY-SORBET		14.50
CHOCOLATE INDULGENCE ROCHER CAKE, MILK-CHOCOLATE GANACHE, HAZELNUTS, CHOCOLATE CRUMBLE, CALLEBAUT ICE CREAM		14.50
SWISS GINGER PANNA COTTA ON ALMOND CRUMBLE, ORANGE GEL, ORANGE -GALLIANO SORBET, ORANGE SALAD HONEY CREAM, AND CANDIED GINGER		14.50
STIRRED ICE COFFEE MOCHA- AND VANILLA ICE CREAM, BAILEYS, COFFEE, BAILEYS CREAM AND CHOCOLATE CRUNCH		12.50
SCOOP OF ICE CREAM WHIPPED CREAM		4.50

CHEESE SELECTION BY JUMI

ALL CHEESES ARE SERVED WITH TRUFFLE HONEY, FIG MUSTARD, OLR GRAPE MUST HONEY, ALONG WITH A PIECE OF HOMEMADE FRUIT BREAD

5.90 PER CHEESE VARIETY AT 30 GRAMS

EXCELLENT COMPLEMENT TO OUR DESSERTS AND EXQUISITE JUMI CHEESES:


Dulcesco, Cottinelli, AOC Graubünden, 2019	5 CL	10.00
CHÂTEAU GUIRAUD 1ER CRU CLASSE, SAUTERNES AC BORDEAUX, 2017	5 CL	12.00

CHEESE BY JUMI

THE WILD YOUNG CHEESES FROM THE EMMENTAL REGION

ALL CHEESES ARE SERVED WITH TRUFFLE HONEY, FIG MUSTARD, OLR GRAPE MUST HONEY, ALONG WITH A PIECE OF HOMEMADE FRUIT BREAD

5.90 PER CHEESE VARIETY AT 30 GRAMS



BSOFFNIG




RAW MATERIAL: GRAIN-FREE COW MILK PRODUCTION: FROM SWISS RAW MILK CHEESE TYPE: SEMI-HARD CHEESE, FAT 45%

ALTITUDE OF MILK SOURCE: 686 – 1107 METERS, EMMENTAL

CHEESE WHEEL SIZE: 7 KILOGRAMS

AGE: 11 MONTHS

KNOSCHI



RAW MATERIAL: GRAIN-FREE COW MILK, GARLIC, CHIVES

PRODUCTION: SWISS RAW MILK

Cheese Type: Semi-Hard Cheese, fat 55%

ALTITUDE OF MILK SOURCE: 686 – 1107 METERS, EMMENTAL

CHEESE WHEEL SIZE: 6 KILOGRAMS

AGE: 3 MONTHS

ABE ROT



RAW MATERIAL: GRAIN-FREE SWISS COW MILK

PRODUCTION: RAW MILK

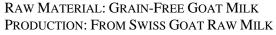
CHEESE TYPE: SOFT CHEESE, WASHED RIND, FAT 45% ALTITUDE OF MILK SOURCE: 1007 – 1279 METERS

Cheese Wheel Size: 400 - 500 Grams

AGE: FROM 9 WEEKS

LÈOTINE






CHEESE TYPE: SOFT CHEESE, WHITE MOLD, FAT 45%

ALTITUDE OF MILK SOURCE: 603 – 763 METERS, EMMENTAL

CHEESE WHEEL SIZE: 180 GRAMS

AGE: FROM 2 MONTHS



Society

DOLLY

RAW MATERIAL: GRAIN-FREE SWISS SHEEP MILK

PRODUCTION: WITH SHEEP RAW MILK

CHEESE TYPE: SOFT CHEESE, WHITE MOLD, FAT 50%

ALTITUDE OF MILK SOURCE: 686 – 1107 METERS, EMMENTAL

CHEESE WHEEL SIZE: 150 GRAMS

AGE: FROM 20 DAYS



TRUFFEL LA BOUSE

RAW MATERIAL: GRAIN-FREE COW MILK, SUMMER TRUFFLE

PRODUCTION: WITH RAW MILK

Cheese Type: soft Cheese, White Mold, fat 55%

ALTITUDE OF MILK SOURCE: 686 – 1107 METERS, EMMENTAL

CHEESE WHEEL SIZE: 240 GRAMS

AGE: FROM 4 WEEKS